



BONESUPPORT Q4(2020)

February 17th 2020

Emil Billbäck, CEO Håkan Johansson, CFO

BONESUPPORT

DISCLAIMER

This presentation, which includes all information and data on the following slides, any oral statements made when presenting these slides, and any other material distributed or statements made at, or in connection with, such presentation (the "Presentation"), relates to BONESUPPORT HOLDING AB (the "Company") and is furnished to you solely for your information and may not be reproduced or redistributed, in whole or in part, to any other person. By attending the meeting where this Presentation is made, or by reading the Presentation, you agree to be bound by the following limitations.

The Presentation is private and confidential, has been furnished to you solely for your information and may not be reproduced, redistributed or disclosed in any way, in whole or in part, directly or indirectly, to any other person without the prior written consent of the Company.

No representation or warranty (expressed or implied) is made as to, and no reliance should be placed on, the fairness, accuracy or completeness of the information contained in the Presentation. Accordingly, none of the Company, or any of its principal shareholders or subsidiary undertakings or any of such person's officers, employees or advisors, including Carnegie Investment Bank AB (publ) and ABG Sundal Collier AB (collectively "the Managers"), accepts any liability (in negligence or otherwise) for any loss whatsoever arising directly or indirectly from the use of this Presentation. The Managers are acting for the Company and is not acting as adviser to any recipient of this document and will not be responsible to any recipient of this document for providing the protections afforded, to its clients.

The Presentation includes industry and market data pertaining to the Company's business and markets. Unless otherwise indicated, such information is based on the Company's analysis of multiple sources and the information contained in the Presentation has not been independently verified. The information and opinions contained in this Presentation do not purport to be comprehensive, are provided as at the date of the document and are subject to change without notice. The Company is not under any obligation to update or keep current the information contained in the Presentation. Moreover, this Presentation contains various forward-looking statements that reflect management's current views with respect to future events and financial and operational performance. The words "believe," "expect," "anticipate," "intend," "may," "plan," "estimate," "should," "could," "aim," "target," "might," or, in each case, their negative, or similar expressions identify certain of these forward-looking statements. Others can be identified from the context in which the statements are made. These forward-looking statements involve known and unknown risks, uncertainties and other factors, which are in some cases beyond the Company's control and may cause actual results or performance to differ materially from those expressed or implied from such forward-looking statements. These risks include but are not limited to the Company's ability to operate profitably, maintain its competitive position, the Company's ability to promote and improve its reputation and the awareness of the brands in its portfolio, the Company's ability to successfully operate its growth strategy, the impact of changes in pricing policies, political and regulatory developments in the markets in which the Company operates, and other risks. None of the Company, or any of its principal shareholders or subsidiary undertakings or any of such person's officers, employees or advisors, including the Managers, makes any warranties or representations about the achievement or re

This Presentation does not constitute an offer or invitation to subscribe for, or purchase, any shares of the Company and neither this Presentation nor anything contained herein shall form the basis of, or be relied upon in connection with, any contract or commitment whatsoever. Should the Company pursue the contemplated public offering in Sweden and international private placements outside of Sweden, any such offers will only be made once a prospectus in relation to the offer is published or made available. Any acquisition of shares in the offering should be made solely on the basis of the information contained in such prospectus, and no reliance is to be placed on any representations other than those contained in such prospectus.

This Presentation is not directed to, or intended for distribution to or use by, any person or entity that is a citizen or resident or located in any locality, state, country or other jurisdiction where such distribution, publication, availability or use would be contrary to law or regulation or which would require any registration or licensing within such jurisdiction. The securities mentioned herein have not been and will not be registered under the US Securities Act of 1933, as amended (the "Securities Act") and may not be offered or sold in the United States absent registration under the Securities Act or an exemption from the registration requirement thereof. There will be no public offer of the securities referred to herein in the United States. The securities referred to herein have not been and will not be registered under the applicable securities laws of Canada, Australia or Japan and may not be offered or sold within Canada, Australia or Japan or to any national, resident or citizen of Canada, Australia or Japan. Neither this Presentation nor any copy of it may be taken or transmitted into the United States of America, its territories or possessions, into Australia, Canada or Japan or be distributed, directly or indirectly, in the United States of America, its territories or possessions or to any US person, as that term is defined under the Regulation S under the Securities Act, or to any securities analyst or other person in any of those jurisdictions. Any failure to comply with this restriction may constitute a violation of United States, Australian, Canadian or Japanese securities law. The distribution of this Presentation in other jurisdictions may be restricted by law and persons into whose possession this Presentation comes should inform themselves about, and observe, any such restrictions.

Some of the information set out in the Presentation is still in draft form and has not been verified. In particular, the financial information included in this Presentation has not been audited and is therefore subject to change. In general, the information set out in the Presentation is subject to updating, completion, revision, verification and amendment, and such information may change materially.

Certain financial and other numerical information presented in this Presentation have been subject to rounding adjustments for the purpose of making this Presentation more easily accessible for the reader. As a result, the figures in tables may not sum up to the stated totals.

NOT FOR RELEASE, DISTRIBUTION OR PUBLICATION, DIRECTLY OR INDIRECTLY, IN THE UNITED STATES OF AMERICA, AUSTRALIA, CANADA, JAPAN OR ANY OTHER JURISDICTION IN WHICH THE RELEASE, DISTRIBUTION OR PUBLICATION WOULD BE UNLAWFUL OR REQUIRE REGISTRATION OR ANY OTHER MEASURE.

Bonesupport Fourth quarter report 2020

- Net sales SEK 53 m, growth 15% YoY
- EBIT: SEK -27 m (SEK -39 m)

- Influence from second wave pandemic with rising infection incidence
- South Africa new market
- Preparations for potential launch of CERAMENT G in Q2 2021

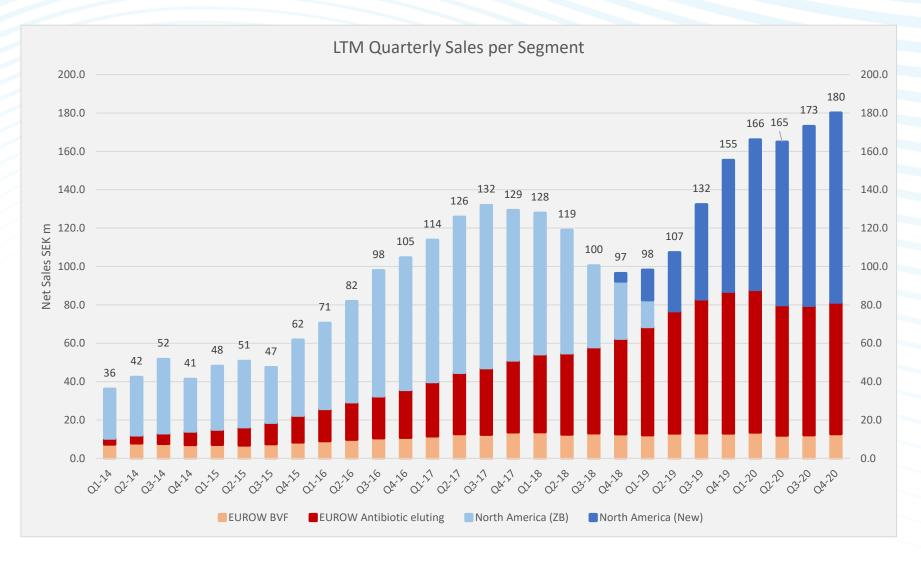


COVID-19 – Impact on market dynamics in orthopaedic surgery

- Sharp rise in infection incidence moving into December, halting and reversing the gradual return of elective surgeries
- Reintroduced and reimposed restrictions
- Overall orthopaedic market assessed to have declined 10% in 2020 (EMEA: -17%, NA: -5%, APAC: -3%)
- Solario finalization: Q1 2023
- Aggregate/cumulation of orthopaedic surgeries to be cleared over the next 1-3 years
- First half of 2021 with material impact from pandemic, with gradual improvement until normalization H2 2021



Continued progress in expanded US distribution build up, despite pandemic influence



- New US distribution model continuing to develop
- Market dynamics in EUROW disrupted by COVID-19 pandemic
- Antibiotic eluting CERAMENT represents 85% of EUROW sales



North America – Accelerated pandemic impact throughout the quarter

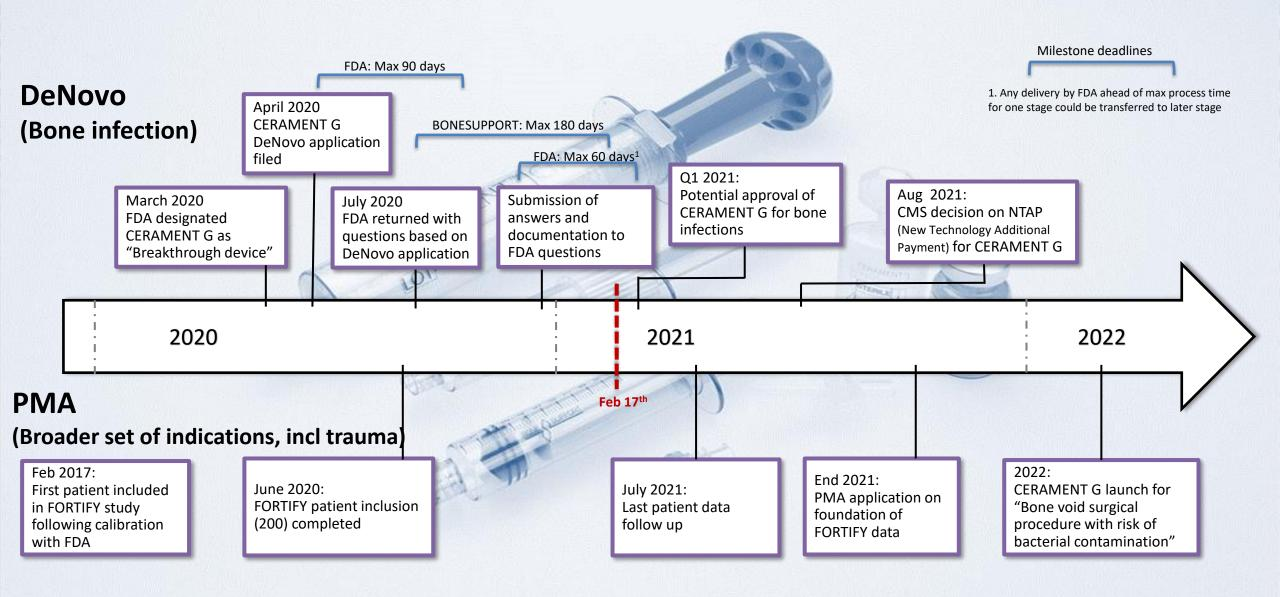
Q4 2020

- Sales of SEK 28,6 m, growth over previous year of 23%
- Sharp reduction of surgeries as infection incidence rose end of November
- Regional outbreaks mainly in South West and North East have limited capacity for surgeries
- Continuous progression with new customer recruitment during the pandemic, though at a lower pace than pre-pandemic

Progressing towards registration of CERAMENT G

- De Novo application submitted in April for CERAMENT G in bone infections (osteomyelitis)
 - Reply to FDA's questions submitted December 11th, 2020
 - FDA confirmed timing of notification to be end of Feb/ beg March 2021
- CERAMENT G launch preparations Market access, Field sales teams, Advisory Board
- FORTIFY (200 patients) proceeding as expected with patient follow up running until July 2021.

CERAMENT G pathway to US market



Updated: 16/2 - 2021



EUROW – Strong start of the quarter, reversed as COVID-19 influence accelerated

Q4 2020

- Sales of SEK 24,5 m, growth of 24% versus previous quarter and 7% YoY
- Antibiotic eluting products growth of 5% YoY

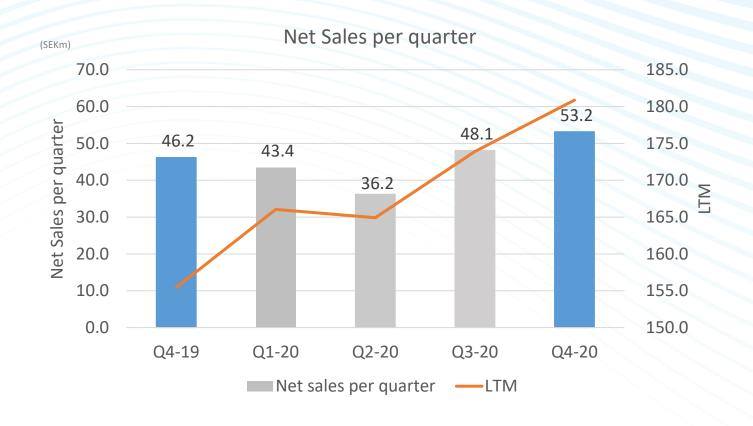
Highlights

- Opened up Republic of South Africa as new distributor market. First surgeries taken place.
- Several repeat orders with initiated orthopaedic clinics in Australia
- Recruitment of Therapy Specialists to create a hybrid structure in Spain and Italy delayed into Q2, due to COVID





Q4 2020 net sales SEK 53.2 m



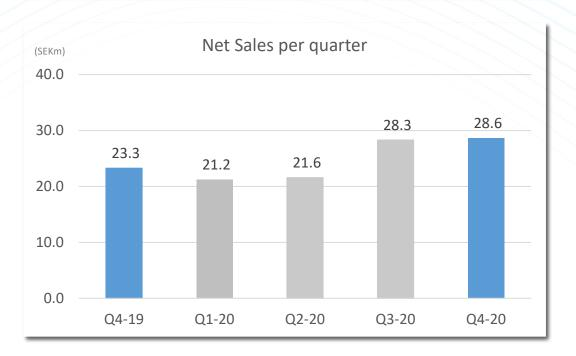




North America

+23% Net Sales Q4

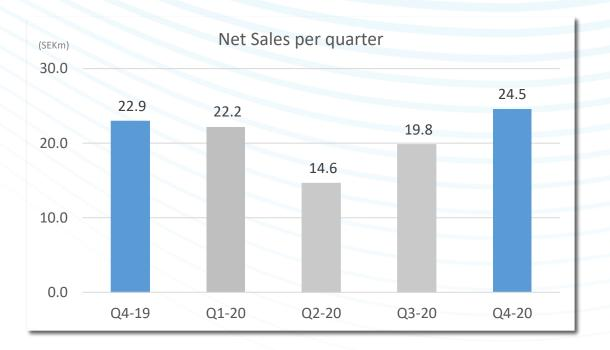
(SEKm)	Oct-	Oct-Dec		
	2020	2019		
Net Sales	28.6	23.3		
Gross profit	27.2	21.8		
Contribution	0.1	-9.3		



EUROW

+7% Net Sales

(SEKm)	Oct-	Oct-Dec		
	2020	2019		
Net Sales	24.5	22.9		
Gross profit	20.6	19.3		
Contribution	5.6	-0.5		





Stable sales growth despite the pandemic

- EBIT improved with SEK 11.9 m

Key Figures		202	20			20	19	
SEK m	Q4	Q3	Q2	Q1	Q4	Q3	Q2 (i)	Q1
Net Sales	53.2	48.1	36.2	43.4	46.2	39.1	37.3	32.8
Gross Margin (%)	89.8	91.4	86.7	88.7	88.9	87.7	86.5	85.9
Operating Loss	-26.7	-19.2	-23.5	-29.2	-38.6	-32.7	-47.8	-39.0
Cash at period end	353.7	377.9	393.9	68.0	92.1	129.9	173.1	219.1

⁽i) The Operating Loss in the period were affected by a non-comparability item with a negative impact of SEK 11.0 m. The item is related to product returns from the previous US distributor.

Q4 Insights

- Despite the impact of the pandemic, sales grew by 15 percent compared to the fourth quarter of 2019
- The gross margin remains strong with a minor drop from previous quarter due to market mix
- EBIT improved by SEK 11.9 m vs last year



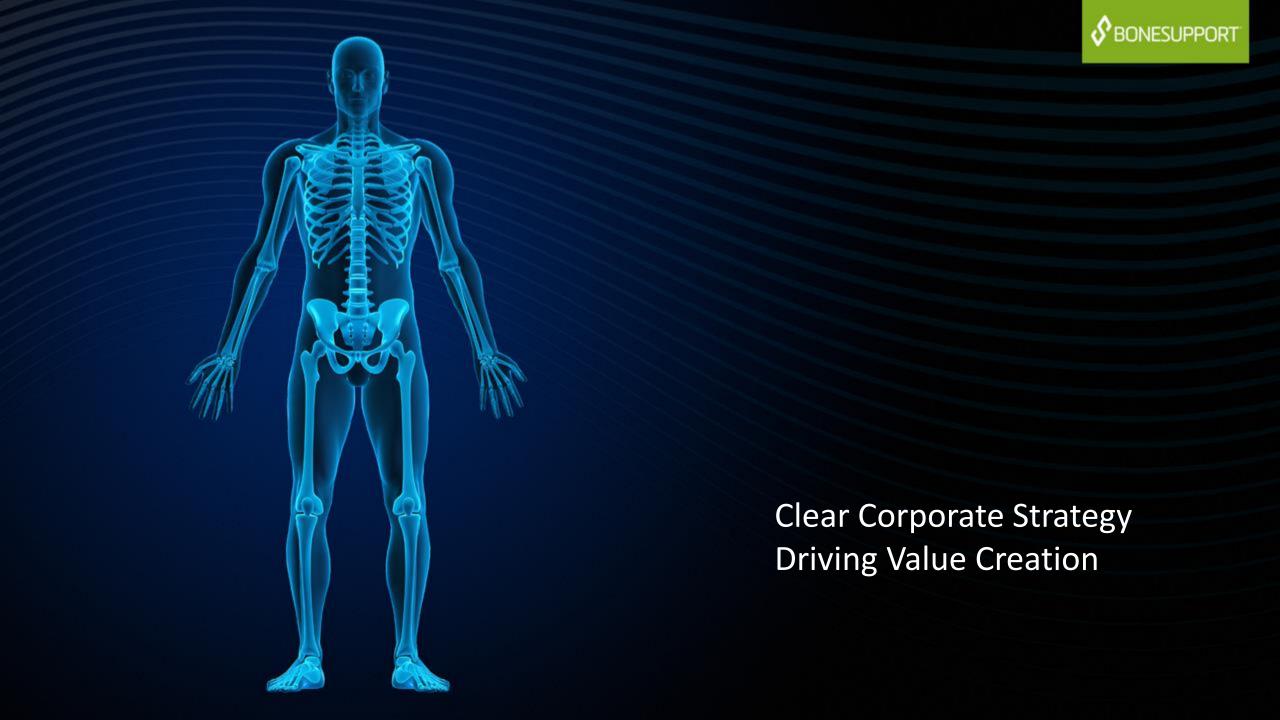
Strong ability to adapt the business

Key Figures		202	20			20	19	
SEK m	Q4	Q3	Q2	Q1	Q4	Q3	Q2 (i)	Q1
Selling expenses (less commissions)	33.9	32.0	23.0	35.0	41.3	33.5	47.9	37.3
Sales Commissions	8.4	9.2	6.9	7.1	8.0	6.0	4.8	3.5
Research and Development expenses	16.5	11.7	14.0	15.8	18.5	17.4	16.0	16.9
Administrative expenses	12.6	11.6	10.3	10.9	11.6	10.9	10.5	10.4
Total expenses	71.4	64.5	54.2	68.7	79.4	67.8	79.2	68.1

⁽i) The Selling expenses in Q2 2019 were affected by a non-comparability item with a negative impact of SEK 11.0 m. The item is a provision related to product returns from the previous US distributor.

Q4 Insights

- Full reversal of reduced working hours and voluntary salary reduction.
- Research and Development catching up from pandemic impact in previous quarters 2020.





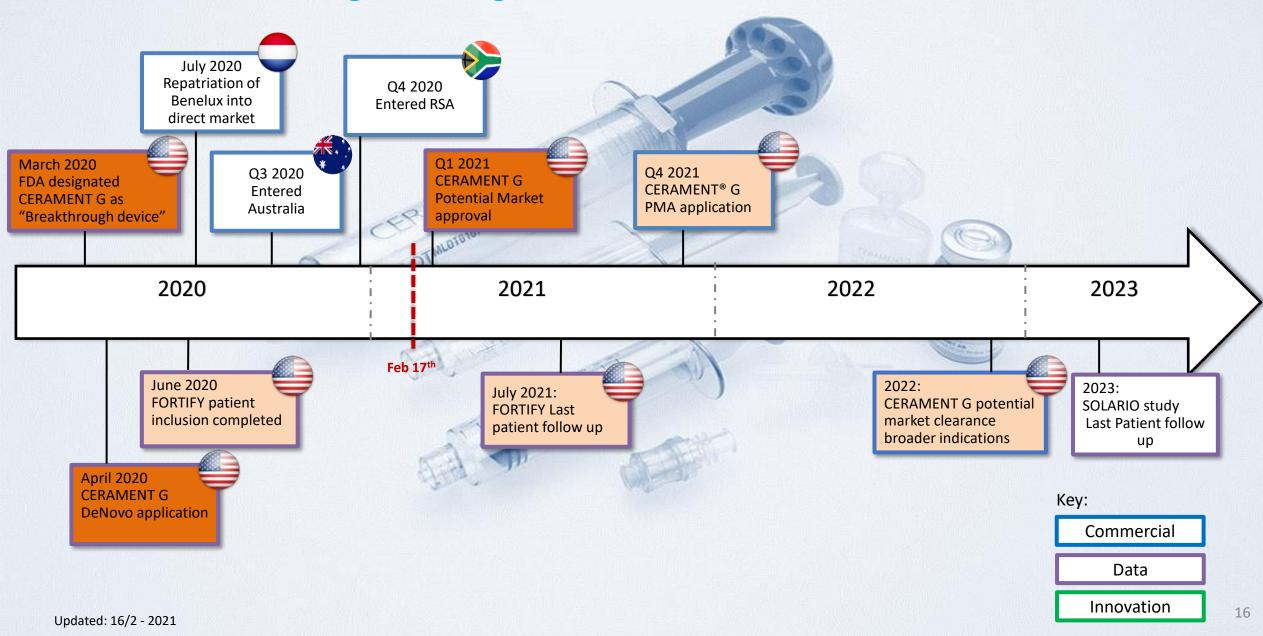
Strategic execution and situational adoption

Strong progress despite pandemic disruption

- Focused distribution strategy driving increased customer base in the US
- Advancements to register CERAMENT G on the US market
 - De Novo application accelerated CERAMENT G market entry
 - PMA application end of 2021 FORTIFY patient recruitment completed
- Leveraging the value of clinical & health economic evidence
- Gradual and focused market expansion

High confidence in corporate target of an annual sales growth of 40% (post pandemic)

CERAMENT® Value generating milestones







Q&A