



BONESUPPORT™ Q3(19)

November 2019

Emil Billbäck, CEO Håkan Johansson CFO



DISCLAIMER

This presentation, which includes all information and data on the following slides, any oral statements made when presenting these slides, and any other material distributed or statements made at, or in connection with, such presentation (the "Presentation"), relates to BONESUPPORT HOLDING AB (the "Company") and is furnished to you solely for your information and may not be reproduced or redistributed, in whole or in part, to any other person. By attending the meeting where this Presentation is made, or by reading the Presentation, you agree to be bound by the following limitations.

The Presentation is private and confidential, has been furnished to you solely for your information and may not be reproduced, redistributed or disclosed in any way, in whole or in part, directly or indirectly, to any other person without the prior written consent of the Company.

No representation or warranty (expressed or implied) is made as to, and no reliance should be placed on, the fairness, accuracy or completeness of the information contained in the Presentation. Accordingly, none of the Company, or any of its principal shareholders or subsidiary undertakings or any of such person's officers, employees or advisors, including Carnegie Investment Bank AB (publ) and ABG Sundal Collier AB (collectively "the Managers"), accepts any liability (in negligence or otherwise) for any loss whatsoever arising directly or indirectly from the use of this Presentation. The Managers are acting for the Company and is not acting as adviser to any recipient of this document and will not be responsible to any recipient of this document for providing the protections afforded, to its clients.

The Presentation includes industry and market data pertaining to the Company's business and markets. Unless otherwise indicated, such information is based on the Company's analysis of multiple sources and the information contained in the Presentation has not been independently verified. The information and opinions contained in this Presentation do not purport to be comprehensive, are provided as at the date of the document and are subject to change without notice. The Company is not under any obligation to update or keep current the information contained in the Presentation. Moreover, this Presentation contains various forward-looking statements that reflect management's current views with respect to future events and financial and operational performance. The words "believe," "expect," "anticipate," "intend," "may," "plan," "estimate," "should," "could," "aim," "target," "might," or, in each case, their negative, or similar expressions identify certain of these forward-looking statements. Others can be identified from the context in which the statements are made. These forward-looking statements involve known and unknown risks, uncertainties and other factors, which are in some cases beyond the Company's control and may cause actual results or performance to differ materially from those expressed or implied from such forward-looking statements. These risks include but are not limited to the Company's ability to operate profitably, maintain its competitive position, the Company's ability to promote and improve its reputation and the awareness of the brands in its portfolio, the Company's ability to successfully operate its growth strategy, the impact of changes in pricing policies, political and regulatory developments in the markets in which the Company operates, and other risks. None of the Company, or any of its principal shareholders or subsidiary undertakings or any of such person's officers, employees or advisors, including the Managers, makes any warranties or representations about the achievement or re

This Presentation does not constitute an offer or invitation to subscribe for, or purchase, any shares of the Company and neither this Presentation nor anything contained herein shall form the basis of, or be relied upon in connection with, any contract or commitment whatsoever. Should the Company pursue the contemplated public offering in Sweden and international private placements outside of Sweden, any such offers will only be made once a prospectus in relation to the offer is published or made available. Any acquisition of shares in the offering should be made solely on the basis of the information contained in such prospectus, and no reliance is to be placed on any representations other than those contained in such prospectus.

This Presentation is not directed to, or intended for distribution to or use by, any person or entity that is a citizen or resident or located in any locality, state, country or other jurisdiction where such distribution, publication, availability or use would be contrary to law or regulation or which would require any registration or licensing within such jurisdiction. The securities mentioned herein have not been and will not be registered under the US Securities Act of 1933, as amended (the "Securities Act") and may not be offered or sold in the United States absent registration under the Securities Act or an exemption from the registration requirement thereof. There will be no public offer of the securities referred to herein in the United States. The securities referred to herein have not been and will not be registered under the applicable securities laws of Canada, Australia or Japan and may not be offered or sold within Canada, Australia or Japan or to any national, resident or citizen of Canada, Australia or Japan. Neither this Presentation nor any copy of it may be taken or transmitted into the United States of America, its territories or possessions, into Australia, Canada or Japan or be distributed, directly or indirectly, in the United States of America, its territories or possessions or to any US person, as that term is defined under the Regulation S under the Securities Act, or to any securities analyst or other person in any of those jurisdictions. Any failure to comply with this restriction may constitute a violation of United States, Australian, Canadian or Japanese securities law. The distribution of this Presentation in other jurisdictions may be restricted by law and persons into whose possession this Presentation comes should inform themselves about, and observe, any such restrictions.

Some of the information set out in the Presentation is still in draft form and has not been verified. In particular, the financial information included in this Presentation has not been audited and is therefore subject to change. In general, the information set out in the Presentation is subject to updating, completion, revision, verification and amendment, and such information may change materially.

Certain financial and other numerical information presented in this Presentation have been subject to rounding adjustments for the purpose of making this Presentation more easily accessible for the reader. As a result, the figures in tables may not sum up to the stated totals.

NOT FOR RELEASE, DISTRIBUTION OR PUBLICATION, DIRECTLY OR INDIRECTLY, IN THE UNITED STATES OF AMERICA, AUSTRALIA, CANADA, JAPAN OR ANY OTHER JURISDICTION IN WHICH THE RELEASE, DISTRIBUTION OR PUBLICATION WOULD BE UNLAWFUL OR REQUIRE REGISTRATION OR ANY OTHER MEASURE.



Financial highlights

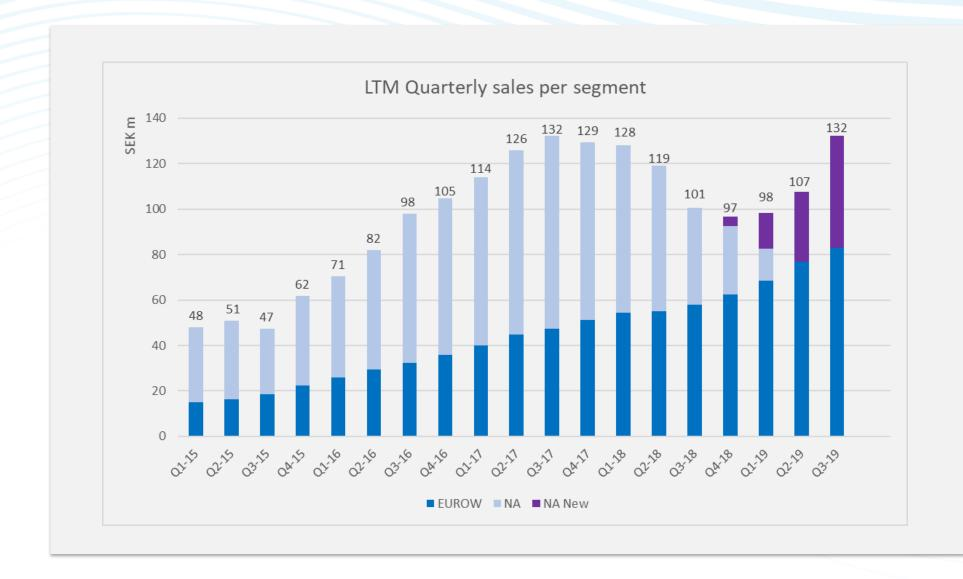
- Q3(19) net sales SEK39.1m
- EU & ROW: +45% Y/Y to SEK20.7m
- CERAMENT G & V: +44%
- North America: Q/Q growth with +25%
- Gross margin: 88%, improvement fourth quarter in a row

Operational highlights

- Signed contract with HealthTrust
- Strong progress in US market access
- New compelling health economic data



New all time high - Strong growth in both regions





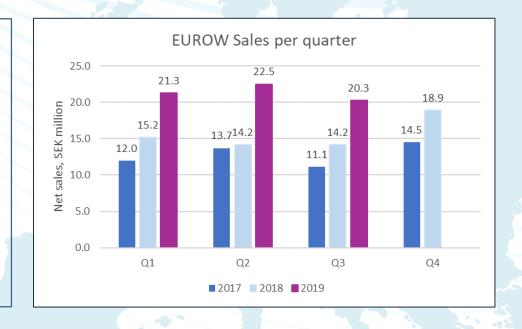
EUROW – Continued momentum, showing strong sales growth

Q3 2019

- Total sales of SEK20.7m, growth of 45%
- Antibiotic eluting products growth of 44%

Highlights

- Top line results from CERTiFy driving use of CERAMENT in favour of autograft. CERTiFy accepted for publication in Journal of bone and Joint surgery (JBJS)
- All vacancies closed
- Strong presence at EBJIS
- Revitalising efforts in indirect markets





North America – Biggest national GPO contract awarded

Q3 2019

- Total sales of SEK18.5m, 25% growth Q/Q (19)
- First quarter without Zimmer Biomet field sales activities

Strong progression with GPO contracts signed

- HealthTrust, the largest national GPO with 1600 hospitals
- GPO sales should have significant impact on growth 2020

Developing the US business

- Successful in historically under-penetrated territories
- Strong recruitment of new customers, with pick up since ZB non-exclusivity expired in May 2019
- Recruited an additional Regional Sales Manager and Therapy Specialist in NYC/ NJ for direct promotion

Favourable health economic data for CERAMENT G&V – first results



Nuffield Orthopaedic Centre, Oxford University Hospitals - one of the leading clinics in Europe in orthopedics and treatment of bone infections

Clinical data

In 2013 Nuffield introduced CERAMENT G & V in their treatment algorithm and applied a <u>single-stage-procedure</u>.

100 patients with osteomyelitis were treated with CERAMENT G in a <u>single-stage-procedure</u> and were followed for a mean of 19.5 months

The result was a **56%** reduction in reinfection ^{1,2,3,4} compared to previously used treatment regime

56% reduction in reinfection rate

Health economic data, top line results

Comparison of osteomyelitis patients treated at Nuffield with single-stage-procedure CERAMENT G or CERAMENT V with the national average.

Over 25 000 patients treated in 2013-2017 analyzed and followed for 2 years after surgical treatment

The result was **16** days of reduced hospital stay per patient⁵

5 days earlier discharge from hospital after surgery

11 days less in hospital during 2 Y follow up

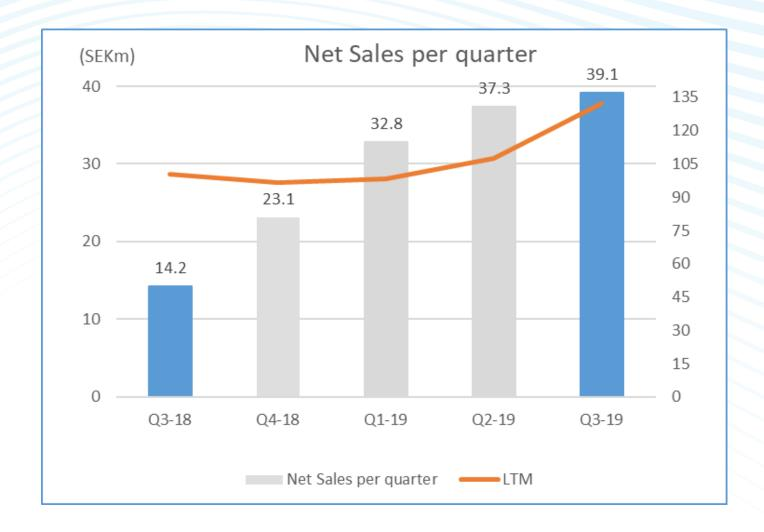
Saving of 7.0 k£/patient⁶
Potential for national saving p.a. of: £44M /year

^{1.} McNally et al . Single-stage treatment of chronic osteomyelitis with a gentamicin-loaded calcium sulfate/hydroxyapatite biocomposite: a prospective series of 100 cases' Bone Joint J 2016;98-B:1289–96. 2. Ferguson et al. Radiographic and Histological Analysis of a Synthetic Bone Graft Substitute Eluting Gentamicin in the Treatment of Chronic Osteomyelitis Journal of Bone and Joint Infection (2019); 4(2): 76-84.3. Ferguson et al. The use of a biodegradable antibiotic-loaded calcium sulphate carrier containing tobramycin for the treatment of chronic osteomyelitis - A series of 195 cases. Bone Joint J 2014; 96-B:829–36 (9 %, fracture 4.7%) 4. Ferguson presentation at DKOU 2019, stratified sub-analysis of patients in C.M categories built on earlier published data (11.6 infection, 6 % fracture). 5. Ferguson abstract presentation at EBJIS 2019 (Abstract reference) 6. Using England national average cost of 437 £ per day in hospital care





Q3(19) net sales SEK39.1m – All time high

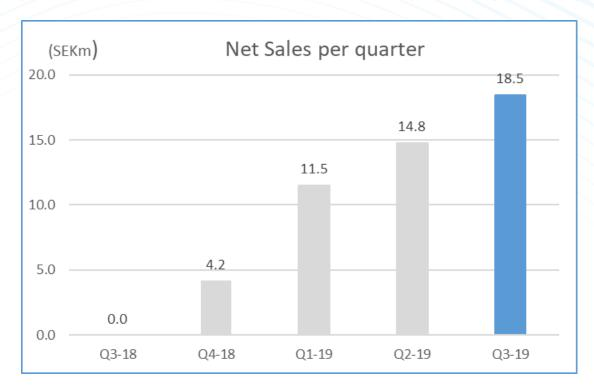






North America – Showing strong growth Q/Q

	Jul - Sep		
(SEKm)	2019	2018	
Net Sales	18.5	0.0	
Gross profit	16.9	0.0	
Contribution	-9.8	-20.2	



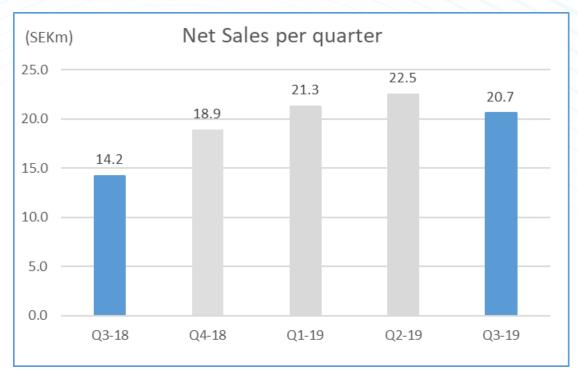
Net sales Q3 SEK18.5m

+25% Net Sales Q/Q



EUROW – strong Y/Y growth

	Jul -	Jul - Sep		
(SEKm)	2019	2018		
Net Sales	20.7	14.2		
Gross profit	17.4	11.7		
Contribution	0.6	-3.9		







Well funded to profitability

Key Figures	2019			2018				2017
SEK m	Q3	Q2 (ii)	Q1	Q4	Q3 (i)	Q2	Q1	Q4
Net Sales	39.1	37.3	32.8	23.1	14.2	28.2	31.1	27.0
Gross Margin (%)	87.7	86.5	85.9	85.0	81.8	87.4	82.1	83.3
Operating Loss	-32.7	-47.8	-39.0	-45.0	-58.4	-37.8	-33.1	-33.4
Cash at period end	129.9	173.1	219.1	261.5	313.2	368.4	397.2	533.4

⁽i) Due to an error in connection with the transition to a new ERP system gross profit and profit for Q3 2018 was previously overstated with SEK1.3m. In its entirety it relates to EUROPE & REST OF WORLD and refers to internal profit calculation in inventories.

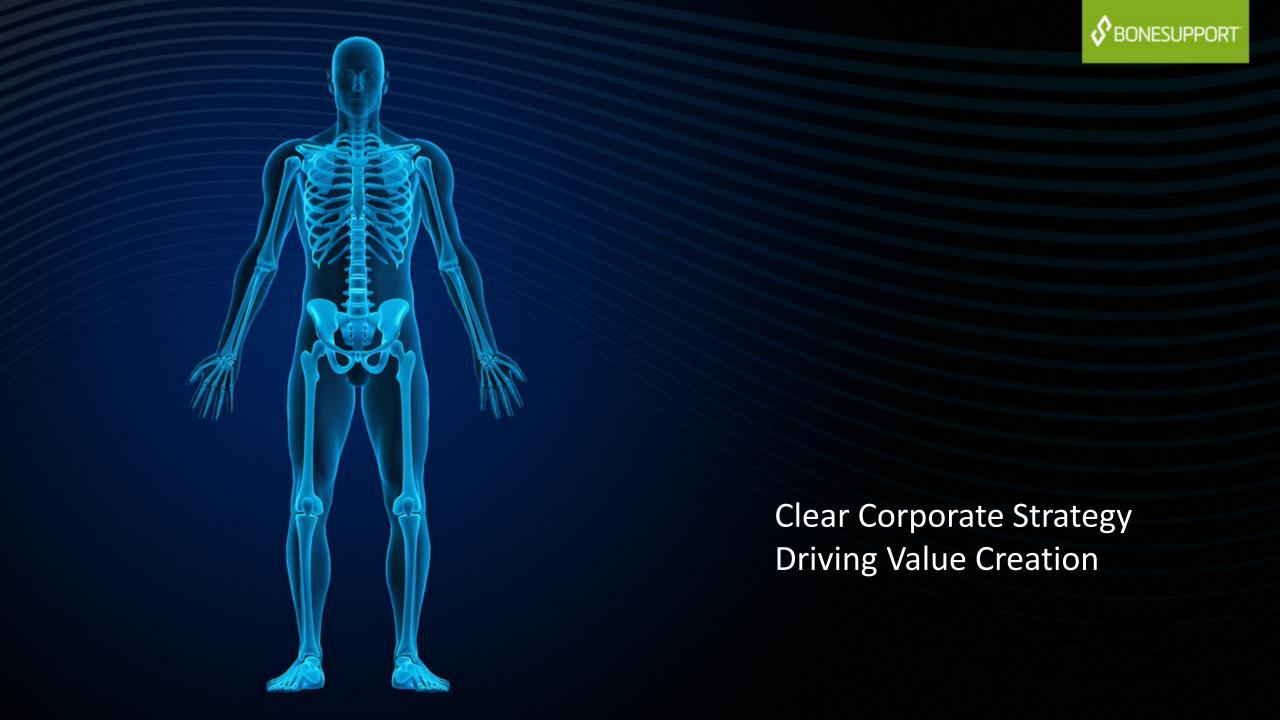
⁽ii) The Operating Loss in the period was affected by a non comparability item with a negative impact of approximately SEK 11.0 million. The item is a provision related to product returns from the previous US distributor, Zimmer Biomet.



Focused investments in commercial acceleration

Key Figures	2019			2018				2017
SEK m	Q3	Q2 (i)	Q1	Q4	Q3	Q2	Q1	Q4
Selling expenses	39.5	52.7	40.8	38.8	35.1	31.8	27.6	21.5
Research and Development expenses	17.4	16.0	16.9	17.6	16.4	17.2	14.8	19.7
Administrative expenses	10.9	10.5	10.4	9.3	17.5	14.9	16.5	15.5
Total expenses	67.8	79.2	68.1	65.7	69.0	63.9	58.9	56.7

⁽i) The Selling expenses in Q2 was affected by a non comparability item with a negative impact of approximately SEK 11.0 million. The item is a provision related to product returns from the previous US distributor.



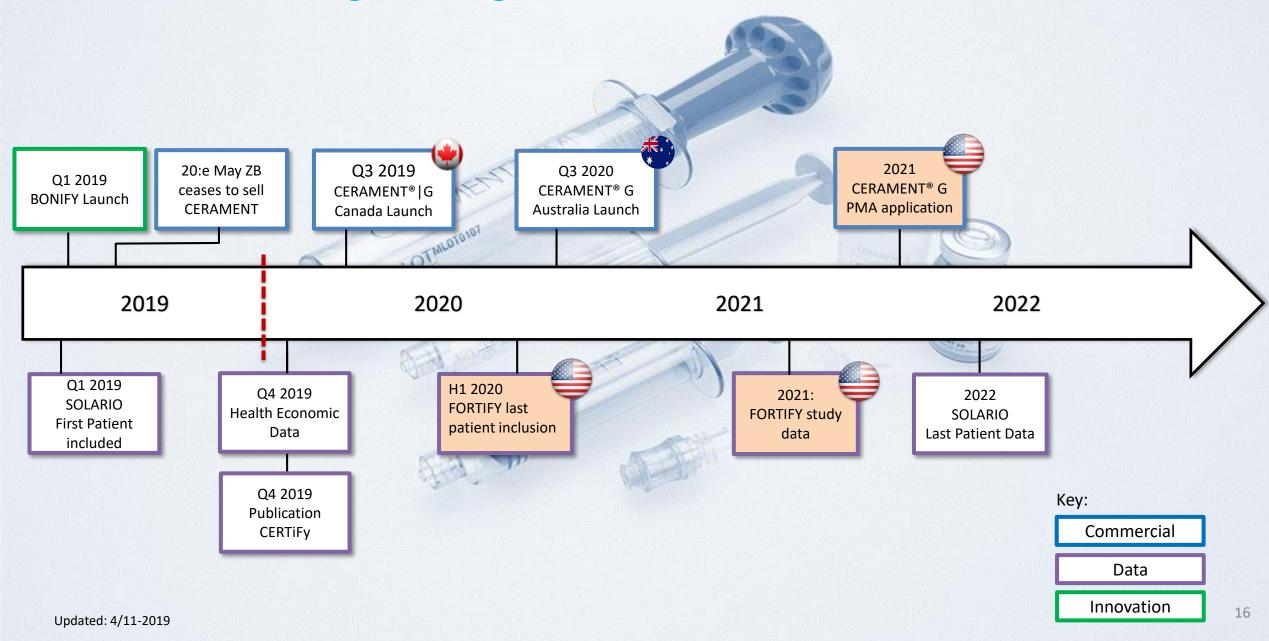


Delivering on updated strategy

- Expect a good Q4 2019 and strong momentum going into 2020
 - Improved market access in the US better coverage of indications, states and GPOs
 - HealthTrust, biggest and most important GPO contract
 - Expanded European sales team making impact in under-penetrated regions
 - CERTiFy accepted for publication in JBJS
 - Health Economic Data supplementing proven clinical benefits

- Beyond 2019 we are targeting sales growth of 40 percent per year
- Well funded to execute strategy

CERAMENT® Value generating milestones







Q&A